## **M202DR**

## 200-lb. Capacity OPL Dryer

#### Standard Features:

- 200-lb. capacity
- 61.20 cu. ft. volume
- 404,000 Btu/hr heat input and 2,600 cfm
- · Radial airflow
- · Easy-to-load vertical steel doors
- Self-diagnostic microprocessor with patented auto-drying feature
- Easy access to lint compartment
- · Available in gas
- · Reversing basket
- Four-Point roller support and drive system
- Stainless steel basket with removable panels

## **Optional Features:**

- · Stainless steel front and cabinet
- F.S.S. (Fire Suppression System)



M202DR OPL Dryer

## Why Purchase Milnor M202DR?

#### **Engineer Driven Design That is Built to Last**

Our dryers showcase an engineer-driven approach to design. Bearings are permanently lubricated on the motor and drive system. There are no chains used; rather, we use V-belts and pulleys for smooth, quiet, and trouble-free operation. Our dryer cabinets are electrostatically powder-painted inside and out, then baked at 420 degrees Fahrenheit before final assembly – ensuring the hardest surface and the longest-lasting finish in the industry.

### **Rugged Steel Door with Gasketless Door Glass**

Our heavy-duty steel door design provides ease of use for loading and unloading utilizing, a counter-balanced pulley system to ensure simple open-and-close operation. A gasket-less door glass panel provides security and durability versus rubber type gaskets.

### Easy-to-Read, Multilingual Controls

Milnor continues to apply innovative technology to dryer operation. Our state-of-the-art microprocessor with auto-dry capabilities, easy-to-read LED screens, and our user-friendly multilingual interface position Milnor as a leader in the laundry industry.

Your local Milnor independent authorized distributor

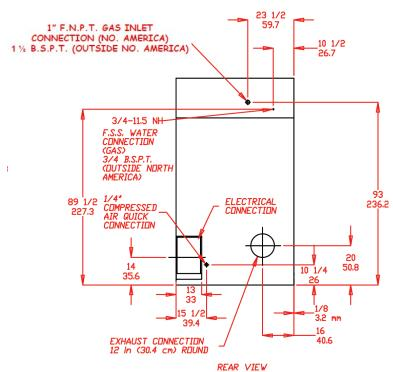


# **M202DR**

M202DR Specifications			
Maximum Capacity (Dry Weight)		200 lb	90.72 kg
Tumbler Diameter		55-5/8"	141.29 cm
Tumbler Depth		43-1/2"	110.49 cm
Tumbler Volume		61.20 cu ft	1732.99 L
Tumbler/Drive Motor		3 hp	2.24 kW
Blower/Fan Motor		7-1/2 hp	5.59 kW
Door Opening (Diameter)		40-3/4"	103.50 cm
Door Sill Height		34-5/8"	87.95 cm
Water Connection		3/4" - 11.5 NH (North America) 3/4" B.S.P.T. (Outside North America)	
Dryers per 20'/40' Container		3/7	
Dryers per 48'/53' Truck		8/8	
GAS	Voltage Available	208-575v 3ø 3, 4w 60 Hz	
	Approximate Net Weight	2,100 lb	952.54 kg
	Approximate Shipping Weight	2,166 lb	982.48 kg
	Airflow	2,600 cfm	73.6 cmm
	Heat Input	404,000 Btu/hr	101,874 kcal/hr
	Exhaust Connection (Diameter)	12"	30.48 cm
	Compressed Air Connection	1/4" Quick Connection	
	Compressed Air Volume	4.25 cfh	0.12 cmh
	Inlet Pipe Connection	1" F.N.P.T. (North America)	
		1-1/2" B.S.P.T. (Outside North America)	

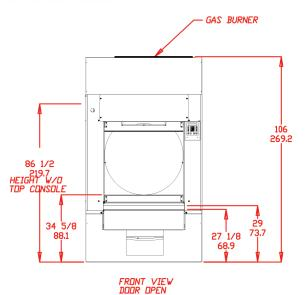
Shaded areas are stated in metric equivalents

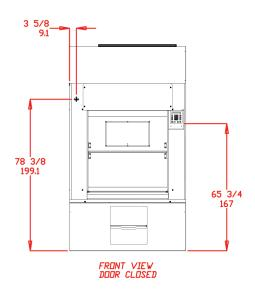
7/25/14

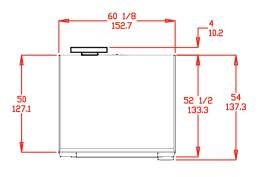




\* DUCTWORK SIZE VARIES WITH INSTALLATION CONDITIONS. \* EXHAUST STATIC PRESSURE MUST BE NO LESS THAN 0 AND MUST NOT EXCEED 0.3" (0.74 MB) WATER COLUMN.







PLAN VIEW

Pellerin Milnor Corporation, PO Box 400, Kenner, LA 70063 USA Phone 504.712.7656 Toll-Free: 800.469.8780 Fax: 504.468.3094

